

CUSTOMER AND DISTRIBUTOR UNIT FOLDER ACCESS

ALL TEREX UTILITY UNITS PRODUCED SINCE 09/1997



DANGER

Failure to obey the instructions and safety rules in the appropriate Operator's Manual and Service Manual for your machine will result in death or serious injury.

Many of the hazards identified in the Operator's Manual are also safety hazards when maintenance and repair procedures are performed.

DO NOT PERFORM MAINTENANCE UNLESS:

 \checkmark You are trained and qualified to perform maintenance on this machine.

- \checkmark You read, understand and obey:
 - manufacturer's instructions and safety rules
 - employer's safety rules and worksite regulations
 - applicable governmental regulations

 \checkmark You have the appropriate tools, lifting equipment and a suitable workshop.

The information contained in this Tech Tip is a supplement to the Service Manual. Consult the appropriate Service Manual of your machine for safety rules and hazards.



TECH TIP 50 | RELEASED 10.31.2022 | VERSION 1.1 ©TEREX UTILITIES. ALL RIGHTS RESERVED

CONTENTS TECH TIP#50

TOC		
4	Register for an account INTRODUCTION STEP 1 - STEP 2	E) TE KI
5	Complete registration form	
6	Activate your account Reset password STEP 3 - STEP 5	
7	Unit Folder Search	
$\bigcirc \\ \bigcirc \\$	EXAMPLE 1	



INTRODUCTION

Terex Utilities is now offering Unit Folder access to all customers and distributors through our internet portal!

Note: This only applies to units with a 10-digit serial number. Refer to **Tech-tip 25** for more information on serial number formatting for older units produced by Hi-Ranger and Tel-elect.

STEP 1

Click here to register for an account.

STEP 2

Click on the "Register" link.



FIGURE 1

PAGE 4 OF 10

STEP 3

Complete the registration form with your name, company, email address and phone number.

Note: A company specific email address is required to request an account on the portal. Generic email accounts from Gmail, Yahoo, Live, etc. will not be approved. The email address must also belong to an individual, not a group such as parts@mycompany.com.

* Indicates a required field.

* First Name:	
* Last Name:	
* Company Name:	
* Email:	
* Email (Again):	
* Phone:	
* Terms:	I agree to the Terms & Conditions
	Register

PAGE 5 OF 10

FIGURE 2

STEP 4

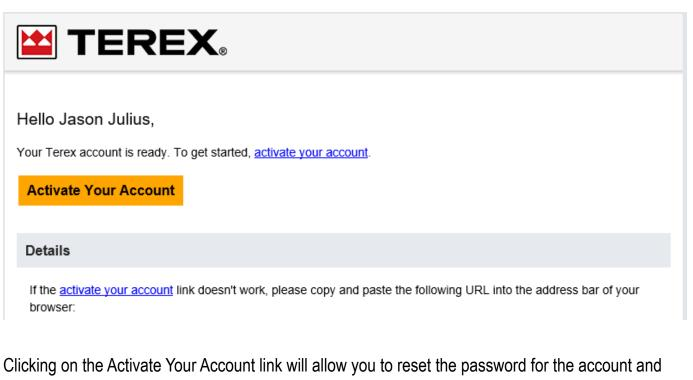
Once registration is complete, you'll see the following message:

Registration

Thanks for registering for an account on the Terex Utilities Portal Website.

Your registration will be reviewed within 1 business day. Upon successful validation, you will receive an email to create a password and complete the registration.

At this point, the request is submitted for authorization by Terex. Within 1 business day you will receive an email allowing you to set your password if your account is approved.



login.

Note: If you account is rejected, then you'll receive an email with the reason why the account has been rejected.

STEP 5

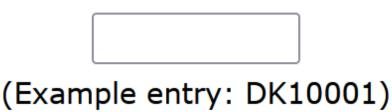
Once you have created your password you can login to the system.


STEP 6 - Accessing Information

UNIT FOLDER SEARCH

To search for your unit, enter in the letters DK and the last 5 numbers of your unit serial number.

Please Enter Your Unit Folder Number





For each specific unit you will have access to the following folders if available:

- Campaign Bulletins
 - · Links to any bulletins related to the specific unit
- Certificate of Conformity
- Kit Sheets
- Operator and Maintenance Manuals
- ID Placard
- Chassis Information
- Load Chart



Unit Folder DK58419

UNIT FOLDER #: DK58419 TSD DISTRIBUTOR: TEREX UTILITIES SOUTH TUI DISTRIBUTOR: CUSTOM TRUCK & EQUIPMENT, L CUSTOMER: TEREX STOCK UNIT TYPE: LT40 ORDERED: 04/29/16 SHIPPED: 12/28/18

Click on the following links to display:

Drawings and Schematics Certificate of Conformity Kit Sheet Breakdown by Code Interactive Parts Manual Operators Manual Maintenance Manual ID Plate Bill of Material for Ship Loose Parts Bill of Material for Ship Loose Parts Paperwork Photo Gallery Chassis Check-In Form

Back to Search Screen

EXAMPLE 1

*All links may not be available for specific units.

Unit Folder DK32728

UNIT FOLDER #: DK32728 TSD DISTRIBUTOR: No Header Information Available TUI DISTRIBUTOR: No Header Information Available CUSTOMER: QUANTA SERVICES INC. UNIT TYPE: C4000 ORDERED: 09/25/06 SHIPPED: 01/19/07

Click on the following links to display:

Certificate of Conformity Load Chart Kit Sheet Breakdown by Code Operators Manual Maintenance Manual Final Test and Inspection ID Plate Bill of Material for Ship Loose Parts Chassis Check-In Form

Back to Search Screen

EXAMPLE 2

TECH-TIPS

Links to the tech-tips section of our public website.

KIT SHEET SEARCH

Enter a part number to search for the corresponding kit sheet.

Please Enter Your Part Number





FOR FURTHER ASSISTANCE, CONTACT THE TEREX UTILITIES TECHNICAL SUPPORT TEAM PHONE: 1-844-TEREX4U (1-844-837-3948) | EMAIL: <u>UTILITIES.SERVICE@TEREX.COM</u>